



This is an electronic reprint of the original article. This reprint may differ from the original in pagination and typographic detail.

"Ra'di", Younes; Tretyakov, Sergei

## Balanced and optimal bianisotropic particles: maximizing power extracted from electromagnetic fields

Published in: New Journal of Physics

DOI: 10.1088/1367-2630/15/5/053008

Published: 01/01/2013

Document Version Publisher's PDF, also known as Version of record

Published under the following license: CC BY

Please cite the original version:

"Ra'di", Y., & Tretyakov, S. (2013). Balanced and optimal bianisotropic particles: maximizing power extracted from electromagnetic fields. *New Journal of Physics*, *15*, 1-15. Article 053008. https://doi.org/10.1088/1367-2630/15/5/053008

This material is protected by copyright and other intellectual property rights, and duplication or sale of all or part of any of the repository collections is not permitted, except that material may be duplicated by you for your research use or educational purposes in electronic or print form. You must obtain permission for any other use. Electronic or print copies may not be offered, whether for sale or otherwise to anyone who is not an authorised user.

#### **PAPER • OPEN ACCESS**

Balanced and optimal bianisotropic particles: maximizing power extracted from electromagnetic fields

To cite this article: Younes Ra'di and Sergei A Tretyakov 2013 New J. Phys. 15 053008


View the article online for updates and enhancements.

#### Related content

- Perfect lensing with phase-conjugating surfaces: toward practical realization Stanislav Maslovski and Sergei Tretyakov
- Complex-media electromagnetics and metamaterials Sergei A Tretyakov
- Planar chirality of plasmonic multi-split rinas Luk R Arnaut

#### Recent citations

- Objects of Maximum Electromagnetic Chirality Ivan Fernandez-Corbaton et al
- George V. Eleftheriades and Selvanayagam Michael
- Chiral metamaterials: enhancement and control of optical activity and circular dichroism Sang Soon Oh and Ortwin Hess



## IOP ebooks<sup>™</sup>

Start exploring the collection - download the first chapter of every title for free.

# **New Journal of Physics**

The open access journal for physics

## Corrigendum: Balanced and optimal bianisotropic particles: maximizing power extracted from electromagnetic fields

2013 New J. Phys. 15 053008

### Younes Ra'di<sup>1</sup> and Sergei A Tretyakov

Department of Radio Science and Engineering/SMARAD Center of Excellence, Aalto University, PO Box 13000, FI-00076 AALTO, Finland E-mail: younes.radi@aalto.fi

New Journal of Physics **15** (2013) 129501 (1pp) Received 15 November 2013 Published 13 December 2013 Online at http://www.njp.org/ doi:10.1088/1367-2630/15/12/129501

In our paper (2013 *New J. Phys.* **15** 053008), there is a misprint in equation (8). Cross products in this equation should be replaced by dot products. The corrected form of this equation reads

$$P = -\frac{\omega}{2} \operatorname{Im} \{ \mathbf{p} \cdot \mathbf{E}_{t}^{*} + \mathbf{m} \cdot \mathbf{H}_{t}^{*} \}$$

The rest of the discussions and results in the paper remain unaffected.

<sup>1</sup> Author to whom any correspondence should be addressed.

Content from this work may be used under the terms of the Creative Commons Attribution 3.0 licence.

Any further distribution of this work must maintain attribution to the author(s) and the title of the work, journal citation and DOI.

*New Journal of Physics* **15** (2013) 129501 1367-2630/13/129501+01\$33.00

© IOP Publishing Ltd and Deutsche Physikalische Gesellschaft

# **New Journal of Physics**

The open access journal for physics

## Balanced and optimal bianisotropic particles: maximizing power extracted from electromagnetic fields

### Younes Ra'di<sup>1</sup> and Sergei A Tretyakov

Department of Radio Science and Engineering/SMARAD Center of Excellence, Aalto University, PO Box 13000, FI-00076 AALTO, Finland E-mail: younes.radi@aalto.fi

New Journal of Physics 15 (2013) 053008 (15pp) Received 11 February 2013 Published 8 May 2013 Online at http://www.njp.org/ doi:10.1088/1367-2630/15/5/053008

Abstract. Here we introduce the concept of 'optimal particles' for strong interactions with electromagnetic fields. We assume that a particle occupies a given electrically small volume in space and study the required optimal relations between the particle polarizabilities. In these optimal particles, the inclusion shape and material are chosen so that the particles extract the maximum possible power from given incident fields. It appears that for different excitation scenarios the optimal particles are bianisotropic chiral, omega, moving and Tellegen particles. The optimal dimensions of resonant canonical chiral and omega particles are found analytically. Such optimal particles have extreme properties in scattering (e.g., zero backscattering or invisibility). Planar arrays of optimal particles possess extreme properties in reflection and transmission (e.g. total absorption or magnetic-wall response), and volumetric composites of optimal particles realize, for example, such extreme materials as the chiral nihility medium.

<sup>1</sup> Author to whom any correspondence should be addressed.

Content from this work may be used under the terms of the Creative Commons Attribution 3.0 licence.  $(\mathbf{\hat{n}})$ 

(cc) Any further distribution of this work must maintain attribution to the author(s) and the title of the work, journal citation and DOI.

New Journal of Physics 15 (2013) 053008 1367-2630/13/053008+15\$33.00

© IOP Publishing Ltd and Deutsche Physikalische Gesellschaft

#### Contents

1.	Introduction				
2. General framework					
3.	Optimal particle classes	6			
	3.1. Excitation by linearly polarized propagating waves	6			
	3.2. Excitation by linearly polarized reactive fields	6			
	3.3. Excitation by circularly polarized propagating waves	7			
	3.4. Excitation by circularly polarized evanescent fields	8			
4.	Optimal reciprocal particles				
	4.1. Chiral particles	8			
	4.2. Omega particles	11			
5.	General definition of optimal and balanced particles				
6.	Conclusion				
Re	References				

#### 1. Introduction

Let us consider an electrically small particle excited by a given external electromagnetic field, for example, a plane wave. We assume that the particle is electrically small and its response can be modelled in the dipole (electric and magnetic) approximation. The incident fields polarize the particle, and we are interested in the question of how this effect can be maximized. Of course, simply increasing the values of the particle polarizabilities (e.g. increasing the particle size or bringing it to a resonance), we increase the amplitudes of the excited dipole moments. But what would be the optimal relation between the polarizabilities of the particle to ensure the most effective interaction with the incident fields, provided that the overall size of the particle is fixed and we cannot increase the absolute values of the polarizabilities? In this study, we consider particles that respond only as electric and magnetic dipoles. If arbitrarily high-order multipole moments are resonantly excited and contribute to the process of receiving power, there is no limit on how much power can be absorbed by a finite-size particle. This follows from the general relation between the maximal absorption cross section  $\sigma_{abs max}$  and gain *G* of an arbitrary reciprocal antenna operating in a reciprocal environment (see e.g. [1, equation (2.111)]),

$$S_{\rm abs\,max} = G\,\frac{\lambda^2}{4\pi},\tag{1}$$

where  $\lambda$  is the wavelength. This clearly tells the (obvious) fact that received power can be increased by making the antenna directive, and it is known that in the assumption of perfect radiation efficiency (no losses in the antenna body), the antenna gain has no upper limit for a fixed antenna size [2]. However, increasing directivity without increasing antenna size (realizing super-directive antennas or particles) implies sharp sub-wavelength variations of the antenna current, which leads to practical limitations. In the microwave region, super-directive antennas can be realized as antenna arrays (e.g. [3]), while in the optical region standing surface plasmon–polariton oscillations can be used [4–6].

Here we focus on maximizing the extinction cross section (formula (1) applies to the absorption cross section) of general dipole particles. Recently, it was noted that the shape

of chiral particles (e.g. metal helices) can be optimized in such a way that these optimal helices radiate waves of only one circular polarization, whatever the polarization of the exciting field [7, 8]. Later, it was shown that the optimal spiral shape corresponds to the maximum (or minimum, equal zero) reactive energy of the particle in a given plane-wave field [9], interacting with the wave in the most effective way. It has been therefore established that there exist particles (and metamaterials formed by these particles) whose properties are optimal for strong interactions with electromagnetic fields. Furthermore, mixtures of optimal spirals realize effective media with the index of refraction n = -1 for one of the circular polarizations, while the same medium is transparent for the orthogonal circular polarization [10]. Analytical and numerical studies of optimal helical particles have been done in [11]. However, optimal helices show their optimal and extreme properties only if excited by propagating circularly polarized plane waves. First steps towards generalizations for other exciting fields have been done in [12, 13], where the case of linearly polarized evanescent fields has been discussed.

The goal of this work is to find the optimal particles that would interact most effectively with waves of other polarizations (in particular, linear) and also with both propagating and evanescent incident fields. We expect that such optimal inclusions will open a way to realizing particle arrays and volumetric composites with extreme properties, as we see from the known example of the optimal spiral.

The strength of field–particle interactions can be measured in various ways. Here we define the optimal particle as one that extracts the maximum (or minimum) power from given incident fields.

#### 2. General framework

From the known example of the optimal chiral particle it is clear that in order to enhance the field–particle interaction, we need to design a particle that would be polarizable by both electric and magnetic fields, and the particle should be bianisotropic, and not just an electrically and magnetically polarizable inclusion. In the presence of magneto-electric coupling, excitations of the particle due to the incident electric and magnetic fields can sum up coherently, maximizing the total excitation. Thus, we assume that the particle for optimally strong interactions with different kinds of waves is a bianisotropic particle whose electric and magnetic moments are induced by both electric and magnetic fields **E** and **H**. The general polarizability relation can be written as

$$\begin{bmatrix} \mathbf{p} \\ \mathbf{m} \end{bmatrix} = \begin{bmatrix} \overline{\overline{\alpha}}_{ee} & \overline{\overline{\alpha}}_{em} \\ \overline{\overline{\alpha}}_{me} & \overline{\overline{\alpha}}_{mm} \end{bmatrix} \cdot \begin{bmatrix} \mathbf{E} \\ \mathbf{H} \end{bmatrix}, \tag{2}$$

where **p** and **m** are the induced electric and magnetic dipole moments, respectively, and  $\overline{\overline{\alpha}}_{ij}$  are the polarizability dyadics.

Let us define a direction in space (along the unit vector  $\mathbf{z}_0$ ) and assume that the particle is excited by a plane wave propagating along this direction. In other scenarios, we can assume that the particles form a planar array in the plane orthogonal to  $\mathbf{z}_0$ , or that the particles form a three-dimensional (3D) periodical crystal forming a half space (or a finite-thickness layer), with the surface orthogonal to  $\mathbf{z}_0$ . In all these scenarios, the most interesting case is the case of the uniaxial symmetry of the particles and the polarizability dyadics. To simplify the following derivations, we will in addition assume that the particle is not excited by the fields directed along the axis  $\mathbf{z}_0$ . This fully covers the case of excitation by plane waves propagating along

Main classes of uniaxial bianisotropic particles					
Omega	Chiral	Moving	Tellegen		
$\overline{\overline{\alpha}}_{ee} = \alpha_{ee}^{co} \overline{\overline{I}}_{t}$	$\overline{\overline{\alpha}}_{ee} = \alpha_{ee}^{co} \overline{\overline{I}}_{t}$	$\overline{\overline{\alpha}}_{ee} = \alpha_{ee}^{co}\overline{\overline{I}}_t + j\alpha_{ee}^{cr}\overline{\overline{J}}_t$	$\overline{\overline{\alpha}}_{ee} = \alpha_{ee}^{co}\overline{\overline{I}}_t + j\alpha_{ee}^{cr}\overline{\overline{J}}_t$		
$\overline{\overline{\alpha}}_{\rm mm} = \alpha_{\rm mm}^{\rm co} \overline{\overline{I}}_{\rm t}$	$\overline{\overline{\alpha}}_{\rm mm} = \alpha_{\rm mm}^{\rm co} \overline{\overline{I}}_{\rm t}$	$\overline{\overline{\alpha}}_{mm} = \alpha_{mm}^{co} \overline{\overline{I}}_t + j \alpha_{mm}^{cr} \overline{\overline{J}}_t$	$\overline{\overline{\alpha}}_{mm} = \alpha_{mm}^{co} \overline{\overline{I}}_t + j \alpha_{mm}^{cr} \overline{\overline{J}}_t$		
$\overline{\overline{\alpha}}_{\rm em} = \overline{\overline{\alpha}}_{\rm me} = j\Omega \overline{\overline{J}}_{\rm t}$	$\overline{\overline{\alpha}}_{\rm em} = -\overline{\overline{\alpha}}_{\rm me} = {\rm j}\kappa\overline{\overline{I}}_{\rm t}$	$\overline{\overline{\alpha}}_{\rm em} = -\overline{\overline{\alpha}}_{\rm me} = V\overline{\overline{J}}_{\rm t}$	$\overline{\overline{\alpha}}_{\rm em} = \overline{\overline{\alpha}}_{\rm me} = \chi \overline{\overline{I}}_{\rm t}$		

 Table 1. Uniaxial bianisotropic particles.

the axis  $z_0$  and the case of the normal incidence on planar arrays and planar interfaces. For the general excitation, the assumption means that the theory is restricted to 'planar' particles, which feel only the fields in the plane, orthogonal to  $z_0$ . Thus, we write the polarizability dyadics of uniaxial bianisotropic particles in the form

$$\overline{\overline{\alpha}}_{ee} = \alpha_{ee}^{co} \overline{I}_{t} + \alpha_{ee}^{cr} \overline{J}_{t},$$

$$\overline{\overline{\alpha}}_{mm} = \alpha_{mm}^{co} \overline{\overline{I}}_{t} + \alpha_{mm}^{cr} \overline{\overline{J}}_{t},$$

$$\overline{\overline{\alpha}}_{em} = \alpha_{em}^{co} \overline{\overline{I}}_{t} + \alpha_{em}^{cr} \overline{\overline{J}}_{t},$$

$$\overline{\overline{\alpha}}_{me} = \alpha_{me}^{co} \overline{\overline{I}}_{t} + \alpha_{me}^{cr} \overline{\overline{J}}_{t}.$$
(3)

Here,  $\overline{\overline{I}}_t = \overline{\overline{I}} - \mathbf{z}_0 \mathbf{z}_0$  is the transverse unit dyadic,  $\overline{\overline{I}}$  is the 3D unit dyadics and  $\overline{\overline{J}}_t = \mathbf{z}_0 \times \overline{\overline{I}}_t$  is the vector-product operator.

In the following, classification of bianisotropic particles in terms of reciprocity and the symmetry of their magneto-electric coefficients will be important. We will discuss two reciprocal classes (chiral and omega) and two non-reciprocal classes (moving and Tellegen) [14]. For reciprocal particles the electric and magnetic polarizabilities are always symmetric dyadics, so we keep only  $\alpha_{ee}^{co}$  and  $\alpha_{mm}^{co}$  in the expressions for  $\overline{\alpha}_{ee}$  and  $\overline{\alpha}_{mm}$ . For non-reciprocal classes, we keep also the anti-symmetric parts  $\alpha_{ee}^{cr}$  and  $\alpha_{mm}^{cr}$  of these dyadics. The polarizability dyadics of particles of these four classes are summarized in table 1.

The imaginary units in the notations for the coupling parameters of reciprocal particles and in the anti-symmetric parts of electric and magnetic polarizabilities are introduced in order to ensure that the absorption and scattering losses are measured by the imaginary parts of all the polarizability components. This follows from the general conditions for lossless particles (e.g. [14]):

$$\overline{\overline{\alpha}}_{ee} = \overline{\overline{\alpha}}_{ee}^{\dagger},$$

$$\overline{\overline{\alpha}}_{mm} = \overline{\overline{\alpha}}_{mm}^{\dagger},$$

$$\overline{\overline{\alpha}}_{em} = \overline{\overline{\alpha}}_{me}^{\dagger},$$
(4)

where † is the Hermitian conjugate operator (transpose of the complex conjugate).

Next, we specify the assumptions about incident electromagnetic fields. We will study excitations in the form of plane waves (propagating or evanescent) or their combinations (standing waves). As the particle reacts on the incident electric and magnetic fields in the x-y

#### **IOP** Institute of Physics **D**EUTSCHE PHYSIKALISCHE GESELLSCHAFT

plane, we separate the fields of a general plane wave in free space into transverse and normal field components:

$$\mathbf{H} = \mathbf{H}_{t} + H_{z} \mathbf{z}_{0},$$
  

$$\mathbf{E} = \mathbf{E}_{t} + E_{z} \mathbf{z}_{0},$$
(5)

where

$$\mathbf{H}_{t} = H_{x}\mathbf{x}_{0} + H_{y}\mathbf{y}_{0},$$
  
$$\mathbf{E}_{t} = -\overline{\overline{Z}} \cdot \mathbf{z}_{0} \times \mathbf{H}_{t}.$$
 (6)

We also split the wave vector **k** of a plane wave into the longitudinal part  $\beta \mathbf{z}_0$  and the transverse part  $\mathbf{k}_t$ :  $\mathbf{k} = \mathbf{k}_t + \beta \mathbf{z}_0$ , where  $\beta = (\omega^2 \mu_0 \epsilon_0 - k_t^2)^{1/2}$ . The dependence on the coordinates is  $\exp(-j\mathbf{k} \cdot \mathbf{r})$ , and the harmonic time dependence is in the form  $\exp(j\omega t)$ . The wave impedance relates the transverse components of the fields, and it can be written as

$$\overline{\overline{Z}} = Z_{\text{TM}} \frac{\mathbf{k}_t \mathbf{k}_t}{k_t^2} + Z_{\text{TE}} \frac{\mathbf{k}_t \times \mathbf{z}_0 \mathbf{k}_t \times \mathbf{z}_0}{k_t^2},$$

$$Z_{\text{TM}} = \frac{\beta}{\omega \epsilon_0},$$

$$Z_{\text{TE}} = \frac{\omega \mu_0}{\beta}.$$
(7)

Here,  $Z_{\text{TM}}$  and  $Z_{\text{TE}}$  are the characteristic impedances for the two linear eigenpolarizations (transverse electric, TE, and transverse magnetic, TM, waves are defined with respect to the vector  $\mathbf{z}_0$ ).

Next, we write the general expression for the time-averaged power extracted by the particle from the incident field (the external field power spent on the excitation of the particle):

$$P = -\frac{\omega}{2} \operatorname{Im}\{\mathbf{p} \times \mathbf{E}_{t}^{*} + \mathbf{m} \times \mathbf{H}_{t}^{*}\},\tag{8}$$

where \* denotes the complex conjugate operator. Using (2) and (3), the electric and magnetic moments of bianisotropic particles can be generally written as

$$\mathbf{p} = \alpha_{ee}^{co} \mathbf{E}_{t} + \alpha_{ee}^{cr} \mathbf{z}_{0} \times \mathbf{E}_{t} + \alpha_{em}^{co} \mathbf{H}_{t} + \alpha_{em}^{cr} \mathbf{z}_{0} \times \mathbf{H}_{t},$$
  
$$\mathbf{m} = \alpha_{me}^{co} \mathbf{E}_{t} + \alpha_{me}^{cr} \mathbf{z}_{0} \times \mathbf{E}_{t} + \alpha_{mm}^{co} \mathbf{H}_{t} + \alpha_{mm}^{cr} \mathbf{z}_{0} \times \mathbf{H}_{t}.$$
(9)

We express the transverse components of the incident field in the Cartesian coordinates x, y, and substitute these moments in (8). The result reads

$$P = -\frac{\omega}{2} \operatorname{Im} \left\{ \alpha_{ee}^{co} |\mathbf{E}_{t}|^{2} + 2\alpha_{ee}^{cr} \operatorname{Im} \left( E_{x}^{*} E_{y} \right) + \alpha_{em}^{co} \left( -\frac{1}{Z_{TE}} E_{x}^{*} E_{y} + \frac{1}{Z_{TM}} E_{x} E_{y}^{*} \right) \right. \\ \left. + \alpha_{em}^{cr} \left( -\frac{1}{Z_{TE}} |E_{y}|^{2} - \frac{1}{Z_{TM}} |E_{x}|^{2} \right) + \alpha_{me}^{co} \left( -\frac{1}{Z_{TE}^{*}} E_{x} E_{y}^{*} + \frac{1}{Z_{TM}^{*}} E_{x}^{*} E_{y} \right) \right. \\ \left. + \alpha_{me}^{cr} \left( \frac{1}{Z_{TE}^{*}} |E_{y}|^{2} + \frac{1}{Z_{TM}^{*}} |E_{x}|^{2} \right) + \alpha_{mm}^{co} \left( \frac{1}{|Z_{TE}|^{2}} |E_{y}|^{2} + \frac{1}{|Z_{TM}|^{2}} |E_{x}|^{2} \right) \right.$$

$$\left. + 2\alpha_{mm}^{cr} \operatorname{Im} \left( \frac{1}{Z_{TE}Z_{TM}^{*}} E_{x}^{*} E_{y} \right) \right\}.$$

$$(10)$$

This is the power extracted by a bianisotropic particle from a given arbitrary polarized field. In what follows, we will find the optimal relations between the particle polarizabilities that maximize this value, providing recipes for the design of particles for extremely strong interactions with electromagnetic fields.

#### 3. Optimal particle classes

Let us assume that the amplitudes of the polarizabilities in (10) are limited or fixed by the particle size and material. In this situation, it is clear that the topology of the optimal particle should be chosen so that the terms containing the magneto-electric coefficients would contribute constructively to the total extracted power. This consideration will determine the optimal particle classes for different types of excitation, because the impedance values in (10) can take real or imaginary values for propagating waves or reactive external fields.

#### 3.1. Excitation by linearly polarized propagating waves

If the particle is excited by a linearly polarized propagating plane wave, then the two transverse field components  $E_x$  and  $E_y$  are in phase or out of phase ( $E_x E_y^*$  is a real number), and the wave impedances  $Z_{\text{TE}}$  and  $Z_{\text{TM}}$  are real numbers. The expression for the received power in (10) takes the form

$$P = -\frac{\omega}{2} |\mathbf{E}_{t}|^{2} \operatorname{Im} \left\{ \alpha_{ee}^{co} + 2\chi \left( -\frac{1}{Z_{TE}} \frac{E_{x}^{*} E_{y}}{|\mathbf{E}_{t}|^{2}} + \frac{1}{Z_{TM}} \frac{E_{x} E_{y}^{*}}{|\mathbf{E}_{t}|^{2}} \right) - 2V \left( \frac{1}{Z_{TE}} \frac{|E_{y}|^{2}}{|\mathbf{E}_{t}|^{2}} + \frac{1}{Z_{TM}} \frac{|E_{x}|^{2}}{|\mathbf{E}_{t}|^{2}} \right) + \alpha_{mm}^{co} \left( \frac{1}{|Z_{TE}|^{2}} \frac{|E_{y}|^{2}}{|\mathbf{E}_{t}|^{2}} + \frac{1}{|Z_{TM}|^{2}} \frac{|E_{x}|^{2}}{|\mathbf{E}_{t}|^{2}} \right) \right\}.$$
(11)

The terms related to omega and chiral coupling do not contribute to (11) and the remaining co- and cross-coupling polarizabilities refer to the Tellegen and moving particles, respectively. It means that for receiving the maximally possible power from incident propagating linearly polarized waves, particles with non-reciprocal magneto-electric coupling are required (both Tellegen and 'moving' coupling mechanisms). In the case of an axially incident wave (propagating along  $\mathbf{z}_0$ ) both impedances are equal to  $\eta_0 = \sqrt{\frac{\mu_0}{\epsilon_0}}$ , the term concerning the Tellegen coupling cancels out, and the received power can be written as

$$P = -\frac{\omega}{2} |\mathbf{E}_{\rm t}|^2 \operatorname{Im} \left\{ \alpha_{\rm ee}^{\rm co} - \frac{2}{\eta_0} V + \frac{1}{\eta_0^2} \alpha_{\rm mm}^{\rm co} \right\}.$$
(12)

Therefore, in the case of an axially incident linearly polarized propagating wave, the optimal particle class is that of moving particles (non-reciprocal anti-symmetric magneto-electric coupling).

#### 3.2. Excitation by linearly polarized reactive fields

In the case of reactive linearly polarized fields in free space (e.g., an evanescent plane wave or a standing linearly polarized wave); the transverse electric and magnetic fields are 90° out of phase and both impedances  $Z_{\text{TE}}$  and  $Z_{\text{TM}}$  are purely imaginary. The received power in (10) can

be written as

$$P = -\frac{\omega}{2} |\mathbf{E}_{t}|^{2} \operatorname{Im} \left\{ \alpha_{ee}^{co} - 2\kappa \operatorname{Im} \left\{ -\frac{1}{Z_{TE}} \frac{E_{x}^{*} E_{y}}{|\mathbf{E}_{t}|^{2}} + \frac{1}{Z_{TM}} \frac{E_{x} E_{y}^{*}}{|\mathbf{E}_{t}|^{2}} \right\} + 2\Omega \operatorname{Im} \left\{ \frac{1}{Z_{TE}} \frac{|E_{y}|^{2}}{|\mathbf{E}_{t}|^{2}} + \frac{1}{Z_{TM}} \frac{|E_{x}|^{2}}{|\mathbf{E}_{t}|^{2}} \right\} + \alpha_{mm}^{co} \left( \frac{1}{|Z_{TE}|^{2}} \frac{|E_{y}|^{2}}{|\mathbf{E}_{t}|^{2}} + \frac{1}{|Z_{TM}|^{2}} \frac{|E_{x}|^{2}}{|\mathbf{E}_{t}|^{2}} \right) \right\}.$$
(13)

We see that in this case the received power can be enhanced by introducing reciprocal chiral and omega coupling effects. If the two impedances are equal,  $Z_{\text{TE}} = Z_{\text{TM}} = Z$  (e.g. a standing plane wave at the plane equally distanced from the maxima of the two fields), the term with the chirality parameter cancels out and we can write an expression analogous to that for the propagating waves (12):

$$P = -\frac{\omega}{2} |\mathbf{E}_{\rm t}|^2 \operatorname{Im} \left\{ \alpha_{\rm ee}^{\rm co} + 2\Omega \operatorname{Im} \left( \frac{1}{Z} \right) + \frac{1}{|Z|^2} \alpha_{\rm mm}^{\rm co} \right\}.$$
(14)

We can observe that for optimizing interactions with propagating linearly polarized waves, non-reciprocal particles are needed, whereas in the case of linearly polarized reactive fields, we need reciprocal (omega) particles. It is interesting to note that the omega particle was introduced as a particle strongly interacting with linearly polarized fields [15, 16], but it was noticed that they are optimal for linearly polarized evanescent fields.

#### 3.3. Excitation by circularly polarized propagating waves

In the general case, we define the circularly polarized incident field as a field configuration where the electric field vector is circularly polarized in the transverse plane of the particle, that is,  $E_y = \pm j E_x (E_x E_y^*)$  is an imaginary number). For circularly polarized waves, the upper and lower signs correspond to left- and right-hand circularly polarized waves propagating along  $\mathbf{z}_0$ , respectively. In general, the magnetic field can be elliptically polarized.

For propagating waves, the impedances  $Z_{TE,TM}$  are real numbers, and the power extracted by the particle according to (10) can be written as

$$P = -\frac{\omega}{2} |\mathbf{E}_{t}|^{2} \operatorname{Im} \left\{ \alpha_{ee}^{co} - (V \mp \kappa) \left( \frac{1}{Z_{TE}} + \frac{1}{Z_{TM}} \right) + \frac{1}{2} \alpha_{mm}^{co} \left( \frac{1}{|Z_{TE}|^{2}} + \frac{1}{|Z_{TM}|^{2}} \right) \pm \left( \alpha_{ee}^{cr} + \frac{\alpha_{mm}^{cr}}{\eta_{0}^{2}} \right) \right\}.$$
(15)

Here, the contributing co- and cross-coupling polarizabilities stand for reciprocal (chiral) and non-reciprocal (moving) classes, and the terms concerning omega and Tellegen properties do not have any role in interacting with circularly polarized propagating waves. In addition, the antisymmetric parts of electric and magnetic polarizabilities contribute to the received power. As can be seen from (15), in the case of axially incident waves, both chiral and moving-particle coupling terms are essential, and the power can be written as

$$P = -\frac{\omega}{2} |\mathbf{E}_{\rm t}|^2 \operatorname{Im} \left\{ \alpha_{\rm ee}^{\rm co} - \frac{2}{\eta_0} \left( V \mp \kappa \right) + \frac{1}{\eta_0^2} \alpha_{\rm mm}^{\rm co} \pm \left( \alpha_{\rm ee}^{\rm cr} + \frac{\alpha_{\rm mm}^{\rm cr}}{\eta_0^2} \right) \right\}.$$
 (16)

This is in agreement with the earlier studies of chiral particles as the optimal particles for interactions with propagating circularly polarized waves [7, 9, 10], where it was assumed that the particles were reciprocal (that is, parameters V,  $\alpha_{ee}^{cr}$  and  $\alpha_{mm}^{cr}$  equal zero).

#### 3.4. Excitation by circularly polarized evanescent fields

In this case, we assume that the wave impedances are purely imaginary and find that the received power in (10) can be simplified to

$$P = -\frac{\omega}{2} |\mathbf{E}_{t}|^{2} \operatorname{Im} \left\{ \alpha_{ee}^{co} + (\Omega \pm \chi) \operatorname{Im} \left\{ \frac{1}{Z_{TE}} + \frac{1}{Z_{TM}} \right\} + \frac{1}{2} \alpha_{mm}^{co} \left( \frac{1}{|Z_{TE}|^{2}} + \frac{1}{|Z_{TM}|^{2}} \right) \pm \left( \alpha_{ee}^{cr} - \frac{\alpha_{mm}^{cr}}{\eta_{0}^{2}} \right) \right\}.$$
(17)

Similarly to the case of propagating circularly polarized waves, both reciprocal and nonreciprocal magneto-electric coupling contribute to the extracted power, but here we need the other two classes of magneto-electric coupling: reciprocal omega coupling and non-reciprocal Tellegen coupling.

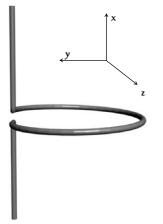
#### 4. Optimal reciprocal particles

In the previous section, we found what classes of magneto-electric particles are most suitable for interactions with different types of exciting fields (propagating versus evanescent, linearly versus circularly polarized). The next step is to find the optimal particle shapes for these particles. In this section, we will do it for reciprocal particles: chiral and omega particles, optimal for circularly polarized propagating waves and evanescent linearly polarized fields. Optimal chiral particles have been studied earlier [7-11], but in those papers the adopted criteria for the optimal field–particle interaction were different: earlier introduced optimal helices react only on circularly polarized waves of one of the two orthogonal polarizations and store the maximum reactive field defined in the quasi-static approximation. With this in view, we will compare our results for the optimal dimensions of helices optimized in the sense of the maximum extracted power from the incident fields.

It is possible to determine the optimal shape of electrically small reciprocal particles under quite general assumptions thanks to the existence of the so-called 'hierarchy of polarizabilities'. Considering the particle size (d) normalized to the free-space wavelength  $d/\lambda$  as a small parameter, it is known that the electric polarizability is the strongest (exists even in the zero-frequency limit), then comes the cross-coupling coefficient (a first-order spatial dispersion effect of the order of  $d/\lambda$ ), and the weakest effect is the artificial magnetism (a second-order effect of the order of  $(d/\lambda)^2$ ) [14, 17–20]. To estimate the polarizabilities and find the optimal particle shape analytically, we will use the antenna model for thin-wire scatterers (chiral and omega) [20]. We will see that the solution for the optimal particle shape will define an optimal value for the 'scaling parameter' for the polarizabilities of reciprocal particles.

#### 4.1. Chiral particles

According to the above results, chiral particles can be optimized for interactions with propagating circularly polarized waves. As a particular example of a small chiral particle, interacting with fields in the microwave region, we will consider the well-known metal canonical particle shown in figure 1. This particle can be viewed as a connection of two small wire antennas: a short electric dipole antenna of length  $2l \ll \lambda$  and a small loop antenna with the radius  $a \ll \lambda$  [20]. The plane of the loop is orthogonal to the electric dipole antenna. This simple shape of a metal helix was probably introduced for the first time by Jaggard *et al* [21]



**Figure 1.** Canonical chiral particle. A uniaxial particle with the polarizabilities defined in table 1 can be formed by adding a second identical particle rotated by  $90^{\circ}$  around the axis *z*.

and then used in a number of studies as a canonical example of a chiral particle that allows simple analytical solutions for its polarizabilities (see e.g. [14, 20] and references therein).

In terms of the parameters of the two small antennas forming the particle, the polarizabilities along axis x can be written as [20]

$$\alpha_{\rm ee} = -j \frac{l^2}{\omega Z_{\rm tot}},$$

$$\alpha_{\rm em} = j\kappa = \pm j \alpha_{\rm ee} \eta_0 \frac{k_0 S}{l},$$

$$\alpha_{\rm mm} = \alpha_{\rm ee} \left( \eta_0 \frac{k_0 S}{l} \right)^2.$$
(18)

Here,  $Z_{tot}$  is the total impedance of the particle (the sum of the input impedances of the loop and electric dipole antennas),  $S = \pi a^2$  is the loop area and  $k_0 = \omega \sqrt{\epsilon_0 \mu_0}$  is the free-space wave number. At the resonance of the particle,  $Z_{tot} = R_{tot} + jX_{tot}$  is a real number, which is non-zero because of inevitably present scattering losses even in the absence of absorption in the particle. Thus, at the resonance frequency, the electric and magnetic polarizabilities  $\alpha_{ee}$ ,  $\alpha_{mm}$  and the coupling (chirality) parameter  $\kappa$  are imaginary and, as can be seen from (15), all of them contribute to absorption of field energy.

The received power (15) can be written as

$$P = -\frac{\omega}{2} |\mathbf{E}_{\rm t}|^2 \operatorname{Im} \left\{ \alpha_{\rm ee}^{\rm co} \pm \kappa \left( \frac{1}{Z_{\rm TE}} + \frac{1}{Z_{\rm TM}} \right) + \frac{1}{2} \alpha_{\rm mm}^{\rm co} \left( \frac{1}{|Z_{\rm TE}|^2} + \frac{1}{|Z_{\rm TM}|^2} \right) \right\}.$$
 (19)

Substituting the characteristic impedances from (7), we obtain the received power at the resonance frequency as

$$P = \frac{l^2}{2} |\mathbf{E}_{\rm t}|^2 \frac{1}{R_{\rm tot}} \left\{ 1 + \frac{k_0 S}{l} \left( \frac{\beta}{k_0} + \frac{k_0}{\beta} \right) + \frac{1}{2} \left( \frac{k_0 S}{l} \right)^2 \left( \frac{\beta^2}{k_0^2} + \frac{k_0^2}{\beta^2} \right) \right\}.$$
 (20)

We simplify our problem assuming that the incidence direction is orthogonal to the induced electric and magnetic moments (along the axis z of figure 1), which means  $\beta = k_0$ . The received power simplifies to

$$P = \frac{l^2}{2} |\mathbf{E}_{\rm t}|^2 \frac{1}{R_{\rm tot}} \left\{ 1 + 2\frac{k_0 S}{l} + \left(\frac{k_0 S}{l}\right)^2 \right\}.$$
 (21)

For particles without absorption loss,  $R_{tot}$  is only due to the scattering loss, and its value is known from the theory of small antennas (e.g. [22, 23]):

$$R_{\rm tot} = \frac{\eta_0}{6\pi} \left( k_0^2 l^2 + k_0^4 S^2 \right). \tag{22}$$

Substituting this value, after some simple algebra, we find P as

$$P = \frac{|\mathbf{E}_{t}|^{2}}{2} \frac{6\pi}{\eta_{0}k_{0}^{2}} \left\{ 1 + \frac{\frac{4l}{\lambda} \left(\frac{\lambda}{4} - l\right)^{2}}{l^{2} + \frac{4}{\lambda^{2}} \left(\frac{\lambda}{4} - l\right)^{4}} \right\}.$$
 (23)

Here we have used the resonance condition for the particle: at the fundamental resonance frequency, the total (stretched) length  $2l + 2\pi a$  of the wire is approximately  $\lambda/2$ . To determine the optimal relation between *l* and *a* that would bring the received power *P* to an extremum, we calculate its derivative with respect to *l* and equate it to zero under the condition of resonance. This determines the optimal dimensions:

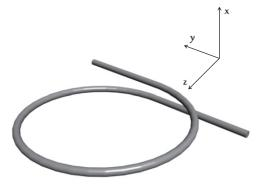
$$l_{\text{opt}} = (2 - \sqrt{3})\frac{\lambda}{4},$$

$$a_{\text{opt}} = \frac{\sqrt{3} - 1}{\pi}\frac{\lambda}{4}.$$
(24)

This corresponds to the optimal value of the 'scaling factor'  $k_0S/l = 1$  in (21), which means that all the normalized polarizabilities of optimal chiral particles are equal:

$$\eta_0 \alpha_{\rm ee} = \mp \kappa = \frac{1}{\eta_0} \alpha_{\rm mm}. \tag{25}$$

This last result coincides with that in [7, 9, 10] and the optimal dimensions (24) are the same as found in [11], but in all these earlier papers the optimal particles were defined as those interacting only with circularly polarized waves of one of the two eigenpolarizations. Now, we see that these particles are also optimal in the sense of the maximum received power. The physical nature of this optimal behaviour of helices is simple: in one extreme case the electromotive forces induced by electric and magnetic incident fields cancel out, and the total induced current is zero, while in the other extreme case the two forces sum up in phase and interaction is optimally enhanced. Thus, we see that all the known definitions of optimal chiral particles lead to the same solution for the particle shape and to the same general balance relation between the polarizabilities (25), if the incident wave propagates along the particle axis. Note that, in general, the optimal particle dimensions depend not only on the frequency, but also on the transverse wave number (the incidence direction) of the exciting plane wave, as is seen from (20).



**Figure 2.** Canonical omega particle. A uniaxial particle with the polarizabilities defined in table 1 can be formed by adding a second identical particle rotated by  $90^{\circ}$  around the axis *z*.

#### 4.2. Omega particles

Here, we will find the optimal shape of an omega particle, which, according to section 3, will optimally interact with evanescent linearly polarized waves and reactive linearly polarized fields. Let us consider a canonical omega particle [14–16] whose shape is shown in figure 2. Similarly to the canonical chiral particle considered above, this is a connection of two small antennas: an electric dipole and a small loop, but now the particle is planar and the induced electric and magnetic moments are orthogonal.

For simplification of derivations, we suppose that this particle is excited by a linearly polarized evanescent plane wave with the fields

$$\mathbf{H}_{t} = H_{x} \mathbf{x}_{0},$$

$$\mathbf{E}_{t} = E_{y} \mathbf{y}_{0}.$$
(26)

In this case, the incident electric field is parallel to the electric dipole antenna and the magnetic field is orthogonal to the loop plane. Because the only difference with the earlier considered canonical chiral particle is the mutual orientation of the wire and loop antennas, we can use the same expressions for the polarizabilities as in (18) (neglecting the electric polarization of the loop) [14]:

$$\alpha_{ee} = -j \frac{l^2}{\omega Z_{tot}},$$

$$\alpha_{em} = j\Omega = -j\alpha_{ee}\eta_0 \frac{k_0 S}{l},$$

$$\alpha_{mm} = \alpha_{ee} \left(\eta_0 \frac{k_0 S}{l}\right)^2.$$
(27)

The fields exponentially decay along the positive direction of the *z*-axis and the transverse wave vector is directed along *x*, with  $k_t > k_0$ . The wave impedance for this evanescent wave is  $Z_{\text{TE}} = \omega \mu_0 / \beta$ , where

$$\beta = nk_0 = jn''k_0 = jk_0\sqrt{\frac{k_t^2}{k_0^2} - 1}$$
(28)

#### **IOP** Institute of Physics **D**EUTSCHE PHYSIKALISCHE GESELLSCHAFT

is the imaginary propagation constant of the evanescent wave, and the imaginary value of n = jn'' represents the effective refractive index. From (13), we can write the power received by the particle as

$$P = -\frac{\omega}{2} |\mathbf{E}_{t}|^{2} \operatorname{Im} \left\{ \alpha_{ee}^{co} + 2\Omega \operatorname{Im} \left\{ \frac{1}{Z_{TE}} \right\} + \frac{\alpha_{mm}^{co}}{|Z_{TE}|^{2}} \right\}.$$
(29)

Using the expressions for the polarizabilities of omega particles (27), we are ready to find the received power at the particle resonance:

$$P = \frac{l^2}{2} |\mathbf{E}_t|^2 \frac{1}{R_{\text{tot}}} \left\{ 1 + 2\frac{-j\beta S}{l} + \left(\frac{-j\beta S}{l}\right)^2 \right\}.$$
(30)

For the resonant particle the stretched wire length is approximately  $\lambda/2$ , meaning that the dipole length and the loop radius should satisfy the relation

$$l + \pi a = \frac{\lambda}{4}.\tag{31}$$

Substituting in (30), we obtain

$$P = \frac{3\pi}{\eta_0 k_0^2} |\mathbf{E}_t|^2 \left\{ \frac{\left[ l + \frac{2n''}{\lambda} \left( \frac{\lambda}{4} - l \right)^2 \right]^2}{l^2 + \frac{4}{\lambda^2} \left( \frac{\lambda}{4} - l \right)^4} \right\}.$$
(32)

Equating the derivative of P with respect to l to zero, we can easily find the optimal values of l and a for which P has the extremum value

$$l_{\text{opt}} = \left[ n'' + 1 - \sqrt{n''(n'' + 2)} \right] \frac{\lambda}{4},$$

$$a_{\text{opt}} = \frac{-n'' + \sqrt{n''(n'' + 2)}}{\pi} \frac{\lambda}{4}.$$
(33)

Actually, in most cases the electric polarizability of omega particles significantly depends on the electric response of the loop part, so that the parameter l in (27) is an equivalent size that depends also on the loop diameter (see the more detailed discussion in [14, section 7.1.4]). However, comparing simplified and complete analytical models as well as numerical simulations, we have noticed that the present simplified theory successfully predicts the optimal dimensions with an accuracy of about 10%.

From the last result, it is clear that for different values of the transverse wave number (different decay rates) the optimal dimensions are different. For the interesting special case in which the effective refractive index equals unity in the absolute value,  $n = \pm j$  (corresponding to  $k_t = \sqrt{2}k_0$ ), we note that the optimal 'scaling factor'  $k_0S/l = 1$ , and the necessary condition for the polarizabilities of the optimal omega particle in (27) reads

$$\eta_0 \alpha_{\rm ee} = \pm \Omega = \frac{1}{\eta_0} \alpha_{\rm mm}. \tag{34}$$

This is again the same balance relation as for the optimal chiral particle excited by a plane wave in free space (refractive index n = 1), indicating that the optimal response corresponds to all the normalized polarizabilities being equal.

#### 5. General definition of optimal and balanced particles

The above two examples of reciprocal bianisotropic particles, optimized for the maximum power extracted from the incident fields (section 4), show that the optimal response is related to the condition of balanced reactions to electric and magnetic fields. According to (25) and (34), all the normalized polarizabilities of these optimal particles are equal. Some examples of special properties of particles with balanced response to electric and magnetic excitations are known from the literature. For the simplest case of the absence of magneto-electric coupling, the balance condition  $\eta_0 \alpha_{ee} = (1/\eta_0) \alpha_{mm}$  corresponds to the Huygens particle, also called a selfdual particle, e.g. [24–27]. These particles have the interesting property of zero backscattering amplitude. Special properties of small chiral particles with balanced polarizabilities are also known, e.g. [7, 10]. In addition to the property of maximized or minimized strength of particle-field interactions, these particles are most suitable for realizing artificial materials with negative refractive index using the 'chiral route' [10, 28-32]. It appears that the optimal chiral particle exhibits chiral effects with extreme strength: the optical activity in chiral media is caused by the difference in the propagation constants of circularly polarized modes with opposite handedness, and composites of balanced chiral particles can be engineered so that these two propagation constants differ by sign [10, 29]. In particular, it is possible to realize media with the effective refractive index  $n = \pm 1$  for the two modes (in the assumption of small losses). Furthermore, the use of optimal chiral particles makes it possible to design singlelayer polarization-transformation sheets, e.g. [33]. These examples of balanced chiral particles show that the optimization for the maximized power, extracted by the particle from the incident field, gives rise to a number of extreme electromagnetic properties of such particles and their ensembles.

In this paper, we have identified the classes of optimal particles for the most general uniaxial bianisotropic particles, including non-reciprocal particles. We have seen that the requirement for optimal interaction of omega particles with exciting fields also leads to the condition of balanced polarizabilities for the special case of the effective refractive index equal to  $n = \pm j$  (unity in the absolute value). We expect that not only known chiral particles with balanced polarizabililies show extreme and useful electromagnetic properties, but also particles of all the other classes, provided that their polarizabilities are balanced. This expectation is supported by our recent studies of scattering by individual uniaxial particles and infinite periodical planar arrays [34, 35]. In these studies, we have found that conditions for zero forward or backward scattering from general uniaxial particles lead to the requirement of balanced polarizabilities. Also, it appears that the requirements of perfect absorption, full transmission or full reflection from arrays of small particles (both reciprocal and non-reciprocal) again lead to the same condition of optimal balanced polarizabilities. Based on the above observations, we suggest introducing the notion of the balanced particle as the particle with balanced polarizabilities for all classes of uniaxial particles, listed in table 1. This condition can be expressed in the general case as

$$\eta_0 \alpha_{\rm ee} = \pm \alpha_{\rm em} = \pm \frac{1}{\eta_0} \alpha_{\rm mm}.$$
(35)

The magneto-electric parameter  $\alpha_{em}$  can be any of the four possible coupling parameters: the chirality parameter  $\kappa$ , the omega parameter  $\Omega$ , the Tellegen parameter  $\chi$  and the velocity parameter V. From the known extreme properties of balanced chiral particles in the field of propagating circularly polarized waves, we expect that the balanced particles of other classes

will show extreme responses when excited by the incident fields of other polarizations and by reactive fields, according to the particle classes identified in section 3. Finally, we note that in many cases the balanced particles satisfy conditions of maximal or minimal received power, meaning that they are also the optimal particles for interactions with incident fields of various types, according to the classes identified above.

#### 6. Conclusion

In summary, we have introduced the concept of balanced and optimal particles and composite materials for interactions with propagating or evanescent fields of linear and circular polarizations. Optimal particles extract maximum power from the incident electromagnetic fields (for a given overall size and the resonant frequency of the inclusion). Apparently, these particles are also the optimal radiators of power. We have shown that the most interesting optimal reciprocal particles have all the polarizabilities equal (or they differ only by sign). We call such sets of polarizabilities 'balanced'. It is expected that the use of balanced and optimal particles especially in the design of artificial electromagnetic materials will allow optimization of electromagnetic performance of various devices, where the material or layer is interacting with various types of electromagnetic waves (antennas, absorbers, sensors, lenses and so on).

#### References

- [1] Balanis C A 1982 Antenna Theory: Analysis and Design 2nd edn (New York: Wiley)
- Bouwkamp C J and de Bruijn N G 1945/46 The problem of optimum antenna current distribution *Philips Res. Rep.* 1 135–58
- [3] Salt H 1977 Practical realization of superdirective arrays Radio Electron. Eng. 47 143-56
- [4] Yang T, Chen H, Luo X and Ma H 2008 Superscatterer: enhancement of scattering with complementary media Opt. Exp. 16 18545–50
- [5] Ng J, Chen H and Chan C T 2009 Metamaterial frequency-selective superabsorber Opt. Lett. 34 644–6
- [6] Pendry J, Aubry A, Smith D R and Maier S A 2012 Transformation optics and subwavelength control of light Science 337 549–51
- [7] Semchenko I V, Khakhomov S A and Samofalov A L 2004 Radiation of circularly polarized electromagnetic waves by the artificial flat lattice with two-turn helical elements 10th Int. Conf. on Complex Media and Metamaterials (Ghent, Belgium) pp 236–9
- [8] Semchenko I V, Khakhomov S A and Samofalov A L 2009 Optimal helix shape: equality of dielectric, magnetic and chiral susceptibilities *Russ. Phys. J.* 52 472–8
- [9] Semchenko I V, Khakhomov S A and Samofalov A L 2008 Optimal shape of spiral: equality of dielectric, magnetic and chiral properties NATO ARW and META (Marrakesh, Morocco) pp 71–80
- [10] Semchenko I V, Khakhomov S A and Tretyakov S A 2009 Chiral metamaterial with unit negative refraction index *Eur. Phys. J.* 46 32607
- [11] Saenz E, Semchenko I, Khakhomov S, Guven K, Gonzalo R, Ozbay E and Tretyakov S 2008 Modelling of spirals with equal dielectric, magnetic and chiral susceptibilities *Electromagnetics* 28 476–93
- [12] Tretyakov S A 2010 The optimal material for interactions with linearly polarized electromagnetic waves 4th Int. Congress on Advanced Electromagnetic Materials in Microwaves and Optics (Karlsruhe, Germany) pp 65–7
- [13] Tretyakov S 2011 Bianisotropic materials optimized for strong interactions with electromagnetic fields *Probl. Phys. Math. Techn.* 2 49–51 (available at http://mi.mathnet.ru/pfmt106)
- [14] Serdyukov A N, Semchenko I V, Tretyakov S A and Sihvola A 2001 Electromagnetics of Bi-Anisotropic Materials: Theory and Applications (Amsterdam: Gordon and Breach)

New Journal of Physics 15 (2013) 053008 (http://www.njp.org/)

14

- [15] Saadoun M M I and Engheta N 1992 A reciprocal phase shifter using novel pseudochiral or Ω medium Microw. Opt. Technol. Lett. 5 184–8
- [16] Tretyakov S A and Sochava A A 1993 Proposed composite material for non-reflecting shields and antenna radomes *Electron. Lett.* 29 1048–9
- [17] Buckingham A D and Stiles P J 1972 Magnetic multipoles and the 'pseudo-contact' chemical shift *Mol. Phys.* 24 99–108
- [18] Graham E B and Pierrus J 1992 Multipole moments and Maxwell equations J. Phys. B: At. Mol. Opt. Phys. 25 4673–84
- [19] Raab R E and De Lange O L 2004 Multipole Theory in Electromagnetism: Classical, Quantum and Symmetry Aspects, with Applications (Oxford: Oxford University Press)
- [20] Tretyakov S A, Mariotte F, Simovski C R, Kharina T G and Heliot J-P 1996 Analytical antenna model for chiral scatterers: comparison with numerical and experimental data *IEEE Trans. Antennas Propag.* 44 1006–14
- [21] Jaggard D L, Mickelson A R and Papas C H 1979 On electromagnetic waves in chiral media Appl. Phys. 18 211–6
- [22] Schelkunoff S A and Friis H T 1952 Antennas: Theory and Practice (New York: Wiley)
- [23] Lo Y T and Lee S W 1988 Antenna Handbook: Theory, Applications and Design (New York: Van Nostrand-Reinold)
- [24] Lindell I V, Sihvola A, Ylä-Oijala P and Wallén H 2009 Zero backscattering from self-dual objects of finite size IEEE Trans. Antennas Propag. 57 2725–31
- [25] Jin P and Ziolkowski R W 2010 Metamaterial-inspired, electrically small Huygens sources IEEE Antennas Wirel. Propag. Lett. 9 501–5
- [26] Karilainen A and Tretyakov S A 2012 Circularly polarized receiving antenna incorporating two helices to achieve low backscattering *IEEE Trans. Antennas Propag.* 60 3471–5
- [27] Niemi T, Alitalo P, Karilainen A O and Tretyakov S A 2012 Electrically small Huygens source antenna for linear polarization *IET Microw. Antennas Propag.* 6 735–9
- [28] Bokut B V, Gvozdev V V and Serdyukov A N 1981 Peculiar waves in naturally gyrotropic media J. Appl. Spectrosc. 34 460–5
- [29] Tretyakov S, Nefedov I, Sihvola A, Maslovski S and Simovski C 2003 Waves and energy in chiral nihility J. Electromag. Waves Appl. 17 695–706
- [30] Pendry J B 2004 A chiral route to negative refraction Science 306 1353-5
- [31] Tretyakov S, Sihvola A and Jylhä L 2005 Backward-wave regime and negative refraction in chiral composites Photon. Nanostruct.-Fundam. Appl. 3 107–15
- [32] Marqués R, Jelinek L and Mesa F 2007 Negative refraction from balanced quasui-planar chiral inclusions Microw. Opt. Technol. Lett. 49 2606–9
- [33] Niemi T, Karilainen A O and Tretyakov S A 2012 Synthesizing a twist polarizer *AP-S/URSI Int. Symp. Antennas and Propagation Society* pp 1–2
- [34] Vehmas J, Ra'di Y, Karilainen A and Tretyakov S A 2012 Eliminating electromagnetic scattering from small particles arXiv:1210.8328
- [35] Ra'di Y, Asadchy V S and Tretyakov S A 2012 Total absorption of electromagnetic waves in ultimately thin layers arXiv:1211.3549